

#### **Combined Feedback Analysis**

Academic Year: 2021-22

This report consists of following activities :

Title: Faculty Feedback by the Students (Attended By: B.Pharm First Year 1st Semester)

Question	Syllabus coverage					
Answer	Value	Value No. of response(s) Response value Res				
Excellent	5	305	1525	39.25		
Very Good	4	200	800	25.74		
Good	3	164	492	21.11		
<ul><li>satisfactory</li></ul>	2	51	102	6.56		
Below satisfaction	1	57	57	7.34		
Performance				76.60		

<ul><li>Excellent</li></ul>	5	305	1525	39.25
Very Good	4	200	800	25.74
Good	3	164	492	21.11
<ul><li>satisfactory</li></ul>	2	51	102	6.56
Below satisfaction	1	57	57	7.34
Performance				76.60
Question	Conten	t beyond syllabus		
		, -,		

Question	Content beyond syllabus			
Answer	Value	No. of response(s)	Response value	Response %
<ul><li>Excellent</li></ul>	5	247	1235	31.79
Very Good	4	222	888	28.57
Good	3	183	549	23.55
<ul><li>satisfactory</li></ul>	2	70	140	9.01
Below satisfaction	1	55	55	7.08
Performance				73.80

Question	Encouragement to ask questions			
Answer	Value	No. of response(s)	Response value	Response %
<ul><li>Excellent</li></ul>	5	276	1380	35.52
Very Good	4	209	836	26.90
Good	3	167	501	21.49
<ul><li>satisfactory</li></ul>	2	67	134	8.62
Below satisfaction	1	58	58	7.46
Performance				74.88

Question	Motivation for career			
Answer	Value	No. of response(s)	Response value	Response %
<ul><li>Excellent</li></ul>	5	337	1685	43.37
Very Good	4	186	744	23.94
Good	3	134	402	17.25
satisfactory	2	59	118	7.59
Below satisfaction	1	61	61	7.85
Performance				77.48

Question	Academic discipline and class control					
Answer	Value	/alue No. of response(s) Response value Respo				
<ul><li>Excellent</li></ul>	5	337	1685	43.37		
Very Good	4	208	832	26.77		
Good	3	125	375	16.09		
satisfactory	2	46	92	5.92		
Below satisfaction	1	61	61	7.85		
Performance				78.38		

Question	Utilization of time during session			
Answer	Value	No. of response(s)	Response value	Response %
<ul><li>Excellent</li></ul>	5	264	1320	33.98
Very good	4	221	884	28.44
Good	3	168	504	21.62
<ul><li>Satisfactory</li></ul>	2	63	126	8.11
Below satisfaction	1	61	61	7.85
Performance				74.52



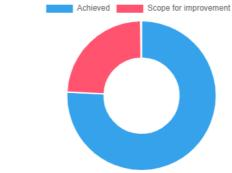












Achieved 75.94 | Scope for improvement 24.06



#### **Combined Feedback Analysis**

Academic Year: 2021-22

This report consists of following activities :

Title: Faculty Feedback by the Students (Attended By: B.Pharm First Year 2nd Semester)

Question	Syllabus coverage			
Answer	Value	No. of response(s)	Response value	Response %
Excellent	5	201	1005	35.96
Very Good	4	147	588	26.30
Good	3	171	513	30.59
satisfactory	2	34	68	6.08
Below satisfaction	1	6	6	1.07
Performance				78.00



Question	Content beyond syllabus				
Answer	Value	No. of response(s)	Response value	Response %	
<ul><li>Excellent</li></ul>	5	184	920	32.92	
Very Good	4	131	524	23.43	
Good	3	168	504	30.05	
<ul><li>satisfactory</li></ul>	2	66	132	11.81	
Below satisfaction	1	10	10	1.79	
Performance				74.78	



Question	Encouragement to ask questions			
Answer	Value	No. of response(s)	Response value	Response %
<ul><li>Excellent</li></ul>	5	200	1000	35.78
Very Good	4	152	608	27.19
Good	3	154	462	27.55
<ul><li>satisfactory</li></ul>	2	45	90	8.05
Below satisfaction	1	8	8	1.43
Performance				77.57



Question	Motivation for career			
Answer	Value	No. of response(s)	Response value	Response %
<ul><li>Excellent</li></ul>	5	220	1100	39.36
Very Good	4	138	552	24.69
Good	3	145	435	25.94
satisfactory	2	49	98	8.77
Below satisfaction	1	7	7	1.25
Performance				78.43



Question	Academic discipline and class control				
Answer	Value No. of response(s) Response value Response				
<ul><li>Excellent</li></ul>	5	230	1150	41.14	
Very Good	4	154	616	27.55	
Good	3	132	396	23.61	
satisfactory	2	33	66	5.90	
Below satisfaction	1	10	10	1.79	
Performance				80.07	



Question	Utilization of time during session				
Answer	Value	No. of response(s) Response value Response			
Excellent	5	219	1095	39.18	
Very good	4	150	600	26.83	
Good	3	157	471	28.09	
Satisfactory	2	25	50	4.47	
Below satisfaction	1	8	8	1.43	
Performance				79.57	







#### **Combined Feedback Analysis**

Academic Year: 2021-22

This report consists of following activities :

Title: Faculty Feedback by the Students (Attended By: B.Pharm Second Year 3rd Semester)

Question	Syllabus coverage			
Answer	Value	No. of response(s)	Response value	Response %
Excellent	5	231	1155	59.84
Very Good	4	84	336	21.76
Good	3	60	180	15.54
satisfactory	2	9	18	2.33
Below satisfaction	1	2	2	0.52
Performance				87.62



Question	Content beyond syllabus			
Answer	Value	No. of response(s)	Response value	Response %
<ul><li>Excellent</li></ul>	5	208	1040	53.89
Very Good	4	88	352	22.80
Good	3	72	216	18.65
satisfactory	2	16	32	4.15
Below satisfaction	1	2	2	0.52
Performance				85.08



Question	Encouragement to ask questions			
Answer	Value	No. of response(s)	Response value	Response %
<ul><li>Excellent</li></ul>	5	220	1100	56.99
Very Good	4	77	308	19.95
Good Good	3	72	216	18.65
<ul><li>satisfactory</li></ul>	2	15	30	3.89
Below satisfaction	1	2	2	0.52
Performance				85.80



Question	Motivation for career				
Answer	Value	No. of response(s)	Response value	Response %	
<ul><li>Excellent</li></ul>	5	224	1120	58.03	
Very Good	4	85	340	22.02	
Good	3	61	183	15.80	
<ul><li>satisfactory</li></ul>	2	11	22	2.85	
Below satisfaction	1	5	5	1.30	
Performance				86.53	

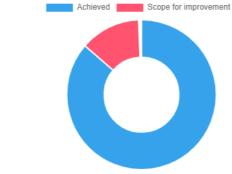


Question	Academic discipline and class control			
Answer	Value	Response %		
<ul><li>Excellent</li></ul>	5	233	1165	60.36
Very Good	4	89	356	23.06
Good	3	53	159	13.73
satisfactory	2	10	20	2.59
Below satisfaction	1	1	1	0.26
Performance				88.13



Question	Utilization of time during session				
Answer	Value	No. of response(s) Response value Response			
Excellent	5	247	1235	63.99	
Very good	4	68	272	17.62	
Good	3	56	168	14.51	
Satisfactory	2	13	26	3.37	
Below satisfaction	1	2	2	0.52	
Performance				88.24	





Achieved 86.90 | Scope for improvement 13.10



#### **Combined Feedback Analysis**

Academic Year: 2021-22

This report consists of following activities :

Title : Faculty Feedback by the Students (Attended By : B. Pharm Second Year 4th Semester)

Question	Syllabus coverage			
Answer	Value No. of response(s)		Response value	Response %
<ul><li>Excellent</li></ul>	5	206	1030	51.12
Very Good	4	103	412	25.56
Good	3	69	207	17.12
satisfactory	2	17	34	4.22
Below satisfaction	1	8	8	1.99
Performance				83.92



Question	Content beyond syllabus			
Answer	Value	Response %		
<ul><li>Excellent</li></ul>	5	187	935	46.40
Very Good	4	105	420	26.05
Good	3	89	267	22.08
<ul><li>satisfactory</li></ul>	2	11	22	2.73
Below satisfaction	1	11	11	2.73
Performance				82.13



Question	Encouragement to ask questions			
Answer	Value	No. of response(s)	Response value	Response %
<ul><li>Excellent</li></ul>	5	197	985	48.88
Very Good	4	102	408	25.31
Good	3	78	234	19.35
<ul><li>satisfactory</li></ul>	2	18	36	4.47
Below satisfaction	1	8	8	1.99
Performance				82.93



Question	Motivation for career					
Answer	Value	Value No. of response(s) Response value Res				
<ul><li>Excellent</li></ul>	5	206	1030	51.12		
Very Good	4	108	432	26.80		
Good	3	69	207	17.12		
<ul><li>satisfactory</li></ul>	2	8	16	1.99		
Below satisfaction	1	12	12	2.98		
Performance				84.22		

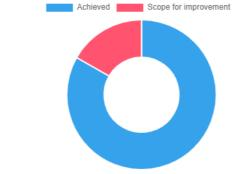


Question	Academic discipline and class control  Value No. of response(s) Response value Response %				
Answer					
<ul><li>Excellent</li></ul>	5	200	1000	49.63	
Very Good	4	98	392	24.32	
Good	3	83	249	20.60	
satisfactory	2	13	26	3.23	
Below satisfaction	1	9	9	2.23	
Performance				83.18	



Question	Utilization of time during session				
Answer	Value	No. of response(s) Response value Response			
Excellent	5	208	1040	51.61	
Very good	4	88	352	21.84	
Good	3	79	237	19.60	
Satisfactory	2	20	40	4.96	
Below satisfaction	1	8	8	1.99	
Performance				83.23	





Achieved 83.27 | Scope for improvement 16.73



#### **Combined Feedback Analysis**

Academic Year: 2021-22

This report consists of following activities :

Title: Faculty Feedback by the Students (Attended By: B.Pharm Third Year 5th Semester)

Question	Syllabus coverage				
Answer	Value No. of response(s) Response value				
Excellent	5	207	1035	44.90	
Very Good	4	107	428	23.21	
Good	3	109	327	23.64	
<ul><li>satisfactory</li></ul>	2	33	66	7.16	
Below satisfaction	1	5	5	1.08	
Performance				80.74	



Question	Content beyond syllabus				
Answer	Value	No. of response(s)	Response value	Response %	
<ul><li>Excellent</li></ul>	5	185	925	40.13	
Very Good	4	133	532	28.85	
Good	3	102	306	22.13	
<ul><li>satisfactory</li></ul>	2	36	72	7.81	
Below satisfaction	1	5	5	1.08	
Performance				79.83	



Question	Encouragement to ask questions			
Answer	Value	No. of response(s)	Response value	Response %
<ul><li>Excellent</li></ul>	5	206	1030	44.69
Very Good	4	114	456	24.73
Good Good	3	100	300	21.69
<ul><li>satisfactory</li></ul>	2	36	72	7.81
Below satisfaction	1	5	5	1.08
Performance				80.82



Question	Motivation for career			
Answer	Value	Response %		
<ul><li>Excellent</li></ul>	5	205	1025	44.47
Very Good	4	104	416	22.56
Good	3	105	315	22.78
satisfactory	2	34	68	7.38
Below satisfaction	1	13	13	2.82
Performance				79.70

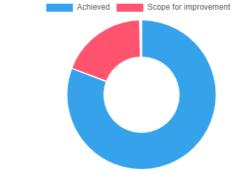


Question	Academic discipline and class control				
Answer	Value No. of response(s) Response value Respon				
<ul><li>Excellent</li></ul>	5	239	1195	51.84	
Very Good	4	97	388	21.04	
Good	3	95	285	20.61	
satisfactory	2	26	52	5.64	
Below satisfaction	1	4	4	0.87	
Performance				83.47	



Question	Utilization of time during session				
Answer	Value	No. of response(s) Response value Response			
Excellent	5	229	1145	49.67	
Very good	4	93	372	20.17	
Good	3	100	300	21.69	
Satisfactory	2	31	62	6.72	
Below satisfaction	1	8	8	1.74	
Performance				81.87	





Achieved 81.07 | Scope for improvement 18.93



#### **Combined Feedback Analysis**

Academic Year: 2021-22

This report consists of following activities :

Title: Faculty Feedback by the Students (Attended By: B. Pharm Third Year 6th Semester)

Question	Syllabus coverage					
Answer	Value	Value No. of response(s) Response value Re				
<ul><li>Excellent</li></ul>	5	294	1470	48.68		
Very Good	4	148	592	24.50		
Good	3	116	348	19.21		
<ul><li>satisfactory</li></ul>	2	27	54	4.47		
Below satisfaction	1	19	19	3.15		
Performance				82.22		



Question	Content beyond syllabus			
Answer	Value	No. of response(s)	Response value	Response %
<ul><li>Excellent</li></ul>	5	274	1370	45.36
Very Good	4	162	648	26.82
Good	3	112	336	18.54
satisfactory	2	41	82	6.79
Below satisfaction	1	15	15	2.48
Performance				81.16



Question	Encoura	gement to ask questions		
Answer	Value	No. of response(s)	Response value	Response %
<ul><li>Excellent</li></ul>	5	274	1370	45.36
Very Good	4	157	628	25.99
Good	3	113	339	18.71
<ul><li>satisfactory</li></ul>	2	42	84	6.95
Below satisfaction	1	18	18	2.98
Performance				80.76



Question	Motivation for career			
Answer	Value	Response %		
<ul><li>Excellent</li></ul>	5	295	1475	48.84
Very Good	4	138	552	22.85
Good	3	103	309	17.05
<ul><li>satisfactory</li></ul>	2	48	96	7.95
Below satisfaction	1	20	20	3.31
Performance				81.19

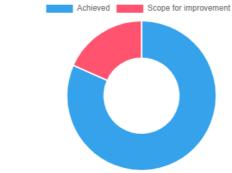


Question	Academic discipline and class control			
Answer	Value	No. of response(s)	Response value	Response %
Excellent	5	306	1530	50.66
Very Good	4	131	524	21.69
Good	3	108	324	17.88
satisfactory	2	41	82	6.79
Below satisfaction	1	18	18	2.98
Performance				82.05



Question	Utilization of time during session				
Answer	Value	Response %			
Excellent	5	310	1550	51.32	
Very good	4	138	552	22.85	
Good Good	3	101	303	16.72	
Satisfactory	2	33	66	5.46	
Below satisfaction	1	22	22	3.64	
Performance				82.55	





Achieved 81.66 | Scope for improvement 18.34



#### **Combined Feedback Analysis**

Academic Year: 2021-22

This report consists of following activities :

Title: Faculty Feedback by the Students (Attended By: B.Pharm Final Year 7th Semester)

Question	Syllabus coverage				
Answer	Value	No. of response(s)	Response value	Response %	
<ul><li>Excellent</li></ul>	5	226	1130	43.71	
Very Good	4	157	628	30.37	
Good	3	105	315	20.31	
<ul><li>satisfactory</li></ul>	2	19	38	3.68	
Below satisfaction	1	10	10	1.93	
Performance		'	'	82.05	



Question	Content beyond syllabus			
Answer	Value	No. of response(s)	Response value	Response %
<ul><li>Excellent</li></ul>	5	209	1045	40.43
Very Good	4	158	632	30.56
Good	3	110	330	21.28
<ul><li>satisfactory</li></ul>	2	30	60	5.80
Below satisfaction	1	10	10	1.93
Performance				80.35



Question	Encouragement to ask questions			
Answer	Value	No. of response(s)	Response value	Response %
<ul><li>Excellent</li></ul>	5	213	1065	41.20
Very Good	4	155	620	29.98
Good	3	110	330	21.28
satisfactory	2	29	58	5.61
Below satisfaction	1	10	10	1.93
Performance				80.58



Question	Motivation for career			
Answer	Value	No. of response(s)	Response value	Response %
<ul><li>Excellent</li></ul>	5	236	1180	45.65
Very Good	4	126	504	24.37
Good	3	110	330	21.28
satisfactory	2	31	62	6.00
Below satisfaction	1	14	14	2.71
Performance				80.85

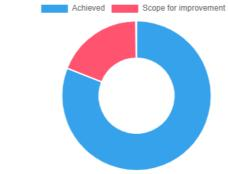


Question	Academic discipline and class control				
Answer	Value	Response value	Response %		
<ul><li>Excellent</li></ul>	5	233	1165	45.07	
Very Good	4	143	572	27.66	
Good	3	104	312	20.12	
satisfactory	2	26	52	5.03	
Below satisfaction	1	11	11	2.13	
Performance				81.70	



Question	Utilization of time during session				
Answer	Value	No. of response(s) Response value Response			
Excellent	5	233	1165	45.07	
Very good	4	136	544	26.31	
Good Good	3	110	330	21.28	
Satisfactory	2	24	48	4.64	
Below satisfaction	1	14	14	2.71	
Performance				81.28	





Achieved 81.13 | Scope for improvement 18.87



#### **Combined Feedback Analysis**

Academic Year: 2021-22

This report consists of following activities :

Title: Faculty Feedback by the Students (Attended By: B.Pharm Final Year 8th Semester)

Question	Syllabus coverage			
Answer	Value	No. of response(s)	Response value	Response %
<ul><li>Excellent</li></ul>	5	127	635	29.60
Very Good	4	70	280	16.32
Good	3	107	321	24.94
<ul><li>satisfactory</li></ul>	2	70	140	16.32
Below satisfaction	1	55	55	12.82
Performance				66.71



Question	Content beyond syllabus			
Answer	Value	No. of response(s)	Response value	Response %
<ul><li>Excellent</li></ul>	5	113	565	26.34
Very Good	4	81	324	18.88
Good	3	108	324	25.17
<ul><li>satisfactory</li></ul>	2	70	140	16.32
Below satisfaction	1	57	57	13.29
Performance				65.73



Question	Encouragement to ask questions				
Answer	Value	No. of response(s)	Response value	Response %	
<ul><li>Excellent</li></ul>	5	118	590	27.51	
Very Good	4	81	324	18.88	
Good Good	3	109	327	25.41	
satisfactory	2	66	132	15.38	
Below satisfaction	1	55	55	12.82	
Performance				66.57	



Question	Motivation for career				
Answer	Value	No. of response(s)	Response value	Response %	
Excellent	5	145	725	33.80	
Very Good	4	57	228	13.29	
Good Good	3	97	291	22.61	
<ul><li>satisfactory</li></ul>	2	77	154	17.95	
Below satisfaction	1	53	53	12.35	
Performance				67.65	

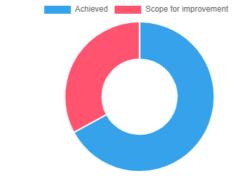


Question	Academic discipline and class control			
Answer	Value	Response value	Response %	
<ul><li>Excellent</li></ul>	5	136	680	31.70
Very Good	4	79	316	18.41
Good	3	96	288	22.38
satisfactory	2	73	146	17.02
Below satisfaction	1	45	45	10.49
Performance				68.76



Question	Utilization of time during session			
Answer	Value	No. of response(s)	Response value	Response %
<ul><li>Excellent</li></ul>	5	121	605	28.21
Very good	4	87	348	20.28
Good Good	3	92	276	21.45
Satisfactory	2	82	164	19.11
Below satisfaction	1	47	47	10.96
Performance				67.13





Achieved 67.09 | Scope for improvement 32.91