

Sr.No.	Qı	uestion				Abhijee hPrakasI an₩adalk	n Vijay	Rohit Salkute	Mr. DIPAK BHUSA	Dr. Vijay RBorkar
1	Sy	llabus coverage								
	Α	Excellent	40.20%	68.75%	46.00%	30.21%	28.28%	33.33%	24.21%	42.71%
	В	Very Good	31.37%	17.71%	30.00%	19.79%	27.27%	34.41%	20.00%	25.00%
	С	Good	18.63%	7.29%	16.00%	27.08%	28.28%	20.43%	31.58%	19.79%
	D	satisfactory	5.88%	2.08%	2.00%	12.50%	9.09%	6.45%	9.47%	5.21%
	E	Below satisfaction	3.92%	4.17%	6.00%	10.42%	7.07%	5.38%	14.74%	7.29%
2	Co	ntent beyond syllabus								
	A	Excellent	27.45%	52.08%	35.00%	34.38%	29.29%	26.88%	20.00%	29.17%
	В	Very Good	30.39%	28.13%	34.00%	28.13%	20.20%	35.48%	21.05%	31.25%
	С	Good	26.47%	12.50%	17.00%	21.88%	29.29%	21.51%	32.63%	27.08%
	D	satisfactory	11.76%	2.08%	8.00%	8.33%	12.12%	10.75%	12.63%	6.25%
	E	Below satisfaction	3.92%	5.21%	6.00%	7.29%	9.09%	5.38%	13.68%	6.25%
3	En	couragement to ask questions								
	A	Excellent	32.35%	63.54%	38.00%	35.42%	28.28%	31.18%	20.00%	35.42%
	В	Very Good	35.29%	18.75%	31.00%	20.83%	23.23%	31.18%	24.21%	30.21%
	С	Good	19.61%	10.42%	18.00%	27.08%	26.26%	25.81%	25.26%	19.79%
	D	satisfactory	7.84%	2.08%	8.00%	8.33%	12.12%	6.45%	16.84%	7.29%
	Е	Below satisfaction	4.90%	5.21%	5.00%	8.33%	10.10%	5.38%	13.68%	7.29%
4	Мс	otivation for career								
	Α	Excellent	52.94%	72.92%	49.00%	38.54%	41.41%	34.41%	22.11%	34.38%
	В	Very Good	15.69%	13.54%	27.00%	27.08%	28.28%	30.11%	26.32%	23.96%
	С	Good	20.59%	7.29%	13.00%	18.75%	14.14%	18.28%	24.21%	21.88%
	D	satisfactory	5.88%	2.08%	6.00%	9.38%	7.07%	9.68%	12.63%	8.33%
	Е	Below satisfaction	4.90%	4.17%	5.00%	6.25%	9.09%	7.53%	14.74%	11.46%

Sr.No.	Question					Abhijee hPrakash an <b>W</b> adalka	<b>Vijay</b>	Rohit Salkute	Mr. DIPAK BHUSA	Dr. Vijay RBorkar
5	Academic discipline and class control									
	A	Excellent	41.18%	73.96%	46.00%	30.21%	37.37%	43.01%	31.58%	43.75%
	В	Very Good	36.27%	15.63%	34.00%	19.79%	26.26%	31.18%	22.11%	28.13%
	С	Good	11.76%	4.17%	12.00%	26.04%	19.19%	17.20%	24.21%	14.58%
	D	satisfactory	6.86%	1.04%	1.00%	13.54%	7.07%	3.23%	9.47%	5.21%
	E	Below satisfaction	3.92%	5.21%	7.00%	10.42%	10.10%	5.38%	12.63%	8.33%
6	Uti	lization of time during session								
	A	Excellent	33.33%	58.33%	43.00%	23.96%	27.27%	31.18%	22.11%	32.29%
	В	Very good	31.37%	20.83%	30.00%	27.08%	29.29%	30.11%	29.47%	29.17%
	С	Good	22.55%	11.46%	15.00%	22.92%	25.25%	27.96%	24.21%	23.96%
	D	Satisfactory	8.82%	2.08%	6.00%	17.71%	8.08%	4.30%	9.47%	8.33%
	Е	Below satisfaction	3.92%	7.29%	6.00%	8.33%	10.10%	6.45%	14.74%	6.25%



### **Combined Feedback Analysis**

Academic Year: 2021-22

This report consists of following activities:

Title: Faculty Feedback by the Students (Attended By: B.Pharm First Year 1st Semester)

Question	Syllabus coverage						
Answer	Value	Value No. of response(s) Response value					
<ul><li>Excellent</li></ul>	5	305	1525	39.25			
Very Good	4	200	800	25.74			
Good	3	164	492	21.11			
<ul><li>satisfactory</li></ul>	2	51	102	6.56			
Below satisfaction	1	57	57	7.34			
Performance				76.60			



Question	Content beyond syllabus					
Answer	Value	No. of response(s)	Response %			
<ul><li>Excellent</li></ul>	5	247	1235	31.79		
Very Good	4	222	888	28.57		
Good	3	183	549	23.55		
<ul><li>satisfactory</li></ul>	2	70	140	9.01		
Below satisfaction	1	55	55	7.08		
Performance				73.80		



Question	Encouragement to ask questions						
Answer	Value	Value No. of response(s) Response value					
Excellent	5	276	1380	35.52			
Very Good	4	209	836	26.90			
Good Good	3	167	501	21.49			
<ul><li>satisfactory</li></ul>	2	67	134	8.62			
Below satisfaction	1	58	58	7.46			
Performance				74.88			



Question	Motivation for career						
Answer	Value	No. of response(s)	Response %				
<ul><li>Excellent</li></ul>	5	337	1685	43.37			
Very Good	4	186	744	23.94			
Good Good	3	134	402	17.25			
<ul><li>satisfactory</li></ul>	2	59	118	7.59			
Below satisfaction	1	61	61	7.85			
Performance				77.48			

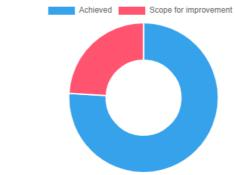


Question	Academ	Academic discipline and class control						
Answer	Value	No. of response(s)	Response %					
Excellent	5	337	1685	43.37				
Very Good	4	208	832	26.77				
Good	3	125	375	16.09				
satisfactory	2	46	92	5.92				
Below satisfaction	1	61	61	7.85				
Performance				78.38				



Question	Utilization of time during session							
Answer	Value	ue No. of response(s) Response value Response %						
Excellent	5	264	1320	33.98				
Very good	4	221	884	28.44				
Good	3	168	504	21.62				
Satisfactory	2	63	126	8.11				
Below satisfaction	1	61	61	7.85				
Performance				74.52				





Achieved 75.94 | Scope for improvement 24.06



## Instructor Feedback Report

Sr. No.	Faculty Name	Branch/Department	Semester/ Group	Feedback Title	Attendees	Performance (%)	Remark	Average (%)
1	Rohit Salkute	B. Pharmacy	B.Pharm First Year 1st Semester	Faculty Feedback by the Students	93 / 110	76.02	Good	76.02
2	Mr. DIPAK BHUSARI	B. Pharmacy	B.Pharm First Year 1st Semester	Faculty Feedback by the Students	95 / 110	66.14	Need to Improve	66.14
3	Dr. Vijay Borkar	B. Pharmacy	B.Pharm First Year 1st Semester	Faculty Feedback by the Students	96 / 110	75.63	Good	75.63
4	Dr. Subhash Deshmane	B. Pharmacy	B.Pharm First Year 1st Semester	Faculty Feedback by the Students	100 / 110	79.97	Good	79.97
5	DR. DEEPAK LOKWANI	B. Pharmacy	B.Pharm First Year 1st Semester	Faculty Feedback by the Students	96 / 110	87.33	Excellent	87.33
6	SACHIN BORIKAR	B. Pharmacy	B.Pharm First Year 1st Semester	Faculty Feedback by the Students	102 / 110	77.91	Good	77.91
7	Dr. Vijay Sonar	B. Pharmacy	B.Pharm First Year 1st Semester	Faculty Feedback by the Students	99 / 110	72.39	Good	72.39
8	Abhijeet Prakash Wadalkar	B. Pharmacy	B.Pharm First Year 1st Semester	Faculty Feedback by the Students	96 / 110	71.88	Good	71.88

**↑** 

4/11/23, 6:45 PM vmedulife Account



### Rajarshi Shahu College of Pharmacy, Buldana

#### **Combined Feedback Analysis**

Academic Year: 2021-22

This report consists of following activities :

Title: Faculty Feedback by the Students (Attended By: B.Pharm First Year 2nd Semester)

Question	Syllabus coverage						
Answer	Value	Response %					
<ul><li>Excellent</li></ul>	5	201	1005	35.96			
Very Good	4	147	588	26.30			
Good	3	171	513	30.59			
satisfactory	2	34	68	6.08			
Below satisfaction	1	6	6	1.07			
Performance				78.00			



Question	Content beyond syllabus					
Answer	Value No. of response(s)		Response value	Response %		
<ul><li>Excellent</li></ul>	5	184	920	32.92		
Very Good	4	131	524	23.43		
Good	3	168	504	30.05		
<ul><li>satisfactory</li></ul>	2	66	132	11.81		
Below satisfaction	1	10	10	1.79		
Performance				74.78		



Question	Encoura	Encouragement to ask questions						
Answer	Value	No. of response(s)	Response %					
<ul><li>Excellent</li></ul>	5	200	1000	35.78				
Very Good	4	152	608	27.19				
Good	3	154	462	27.55				
<ul><li>satisfactory</li></ul>	2	45	90	8.05				
Below satisfaction	1	8	8	1.43				
Performance	77.57							



Question	Motivation for career						
Answer	Value	No. of response(s)	Response value	Response %			
<ul><li>Excellent</li></ul>	5	220	1100	39.36			
Very Good	4	138	552	24.69			
Good	3	145	435	25.94			
<ul><li>satisfactory</li></ul>	2	49	98	8.77			
Below satisfaction	1	7	7	1.25			
Performance				78.43			



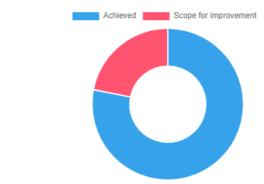
Question	Acaden	demic discipline and class control					
Answer	Value	No. of response(s)	Response value	Response %			
<ul><li>Excellent</li></ul>	5	230	1150	41.14			
Very Good	4	154	616	27.55			
Good	3	132	396	23.61			
<ul><li>satisfactory</li></ul>	2	33	66	5.90			
Below satisfaction	1	10	10	1.79			
Performance				80.07			



4/11/23, 6:45 PM vmedulife Account

Question	Utilization of time during session						
Answer	Value	No. of response(s)	Response value	Response %			
<ul><li>Excellent</li></ul>	5	219	1095	39.18			
Very good	4	150	600	26.83			
Good	3	157	471	28.09			
Satisfactory	2	25	50	4.47			
Below satisfaction	1	8	8	1.43			
Performance				79.57			





Achieved 78.07 | Scope for improvement 21.93

4/11/23, 6:43 PM vmedulife Account



# Rajarshi Shahu College of Pharmacy, Buldana

## Instructor Feedback Report

Sr. No.	Faculty Name	Branch/Department	Semester/ Group	Feedback Title	Attendees	Performance (%)	Remark	Average (%)
1	Parmeshwar Devhare	B. Pharmacy	B.Pharm First Year 2nd Semester	Faculty Feedback by the Students	90 / 110	80.55	-	80.55
2	Rohit Salkute	B. Pharmacy	B.Pharm First Year 2nd Semester	Faculty Feedback by the Students	90 / 110	77.26	Good	77.26
3	DR. DEEPAK LOKWANI	B. Pharmacy	B.Pharm First Year 2nd Semester	Faculty Feedback by the Students	96 / 110	82.68	Excellent	82.68
4	SACHIN BORIKAR	B. Pharmacy	B.Pharm First Year 2nd Semester	Faculty Feedback by the Students	95 / 110	76.39	Good	76.39
5	KU . AARTI KALE	B. Pharmacy	B.Pharm First Year 2nd Semester	Faculty Feedback by the Students	98 / 110	76.87	Good	76.87
6	KU DIPALI TAMBE	B. Pharmacy	B.Pharm First Year 2nd Semester	Faculty Feedback by the Students	90 / 110	74.55	Good	74.55

4/11/23, 6:47 PM vmedulife Account



## Rajarshi Shahu College of Pharmacy, Buldana Combined Feedback Analysis (Student Feedback)

Sr.No.	Qu	estion	KU DIPALI TAMBE	Rohit Salkute		n MeanCHIN BORIKA		
1	Syl	llabus coverage						
	A	Excellent	31.11%	32.22%	36.67%	33.68%	50.00%	31.63%
	В	Very Good	31.11%	25.56%	27.78%	22.11%	22.92%	28.57%
	С	Good	27.78%	37.78%	31.11%	35.79%	20.83%	30.61%
	D	satisfactory	8.89%	4.44%	4.44%	8.42%	3.13%	7.14%
	E	Below satisfaction	1.11%	0.00%	0.00%	0.00%	3.13%	2.04%
2	Co	ntent beyond syllabus						
	A	Excellent	23.33%	34.44%	33.33%	33.68%	45.83%	26.53%
	В	Very Good	26.67%	23.33%	21.11%	21.05%	22.92%	25.51%
	С	Good	37.78%	28.89%	36.67%	28.42%	22.92%	26.53%
	D	satisfactory	6.67%	13.33%	8.89%	16.84%	6.25%	18.37%
	E	Below satisfaction	5.56%	0.00%	0.00%	0.00%	2.08%	3.06%
3	En	couragement to ask questions						
	A	Excellent	24.44%	27.78%	42.22%	32.63%	51.04%	35.71%
	В	Very Good	36.67%	33.33%	25.56%	24.21%	20.83%	23.47%
	С	Good	26.67%	30.00%	24.44%	32.63%	18.75%	32.65%
	D	satisfactory	11.11%	8.89%	7.78%	9.47%	5.21%	6.12%
	Е	Below satisfaction	1.11%	0.00%	0.00%	1.05%	4.17%	2.04%

4/11/23, 6:47 PM vmedulife Account

25, 0.47 F1	VI		VII	iedulile Accou	1116			
Sr.No.	Qı	uestion	KU DIPALI TAMBE	Rohit Salkute		n <b>&amp;A</b> CHIN BORIKA		
4	Мо	tivation for career						
	A	Excellent	25.56%	36.67%	46.67%	35.79%	56.25%	34.69%
	В	Very Good	28.89%	26.67%	24.44%	23.16%	19.79%	25.51%
	С	Good	33.33%	24.44%	22.22%	29.47%	15.63%	30.61%
	D	satisfactory	11.11%	12.22%	6.67%	10.53%	5.21%	7.14%
	E	Below satisfaction	1.11%	0.00%	0.00%	1.05%	3.13%	2.04%
5	Academic discipline and class control							
	Α	Excellent	31.11%	38.89%	45.56%	36.84%	54.17%	39.80%
	В	Very Good	33.33%	30.00%	27.78%	26.32%	19.79%	28.57%
	С	Good	25.56%	25.56%	24.44%	25.26%	16.67%	24.49%
	D	satisfactory	7.78%	5.56%	2.22%	9.47%	4.17%	6.12%
	E	Below satisfaction	2.22%	0.00%	0.00%	2.11%	5.21%	1.02%
6	Uti	lization of time during session						
	Α	Excellent	28.89%	33.33%	42.22%	35.79%	54.17%	39.80%
	В	Very good	31.11%	23.33%	28.89%	27.37%	18.75%	31.63%
	С	Good	30.00%	36.67%	26.67%	31.58%	20.83%	23.47%
	D	Satisfactory	7.78%	6.67%	2.22%	4.21%	4.17%	2.04%
	E	Below satisfaction	2.22%	0.00%	0.00%	1.05%	2.08%	3.06%



## Instructor Feedback Report

Sr. No.	Faculty Name	Branch/Department	Semester/ Group	Feedback Title	Attendees	Performance (%)	Remark	Average (%)
1	Dr Vikram Sancheti	B. Pharmacy	B.Pharm Second Year 3rd Semester	Faculty Feedback by the Students	97 / 97	95.91	Excellent	95.91
2	Shital Redasani	B. Pharmacy	B.Pharm Second Year 3rd Semester	Faculty Feedback by the Students	98 / 98	77.63	Good	77.63
3	Dr. Vijay Borkar	B. Pharmacy	B.Pharm Second Year 3rd Semester	Faculty Feedback by the Students	96 / 96	86.84	Excellent	86.84
4	Dr. Subhash Deshmane	B. Pharmacy	B.Pharm Second Year 3rd Semester	Faculty Feedback by the Students	96 / 96	87.22	Excellent	87.22

**◆** 



### **Combined Feedback Analysis**

Academic Year: 2021-22

This report consists of following activities:

Title: Faculty Feedback by the Students (Attended By: B.Pharm Second Year 3rd Semester)

Question	Syllabus coverage				
Answer	Value	No. of response(s)	Response value	Response %	
Excellent	5	231	1155	59.84	
Very Good	4	84	336	21.76	
Good	3	60	180	15.54	
satisfactory	2	9	18	2.33	
Below satisfaction	1	2	2	0.52	
Performance				87.62	



Question	Content	Content beyond syllabus				
Answer	Value	No. of response(s)	Response value	Response %		
<ul><li>Excellent</li></ul>	5	208	1040	53.89		
Very Good	4	88	352	22.80		
Good	3	72	216	18.65		
satisfactory	2	16	32	4.15		
Below satisfaction	1	2	2	0.52		
Performance				85.08		



Question	Encouragement to ask questions				
Answer	Value	No. of response(s)	Response value	Response %	
<ul><li>Excellent</li></ul>	5	220	1100	56.99	
Very Good	4	77	308	19.95	
Good	3	72	216	18.65	
<ul><li>satisfactory</li></ul>	2	15	30	3.89	
Below satisfaction	1	2	2	0.52	
Performance				85.80	



Question	Motivation for career					
Answer	Value	No. of response(s)	Response value	Response %		
<ul><li>Excellent</li></ul>	5	224	1120	58.03		
Very Good	4	85	340	22.02		
Good	3	61	183	15.80		
satisfactory	2	11	22	2.85		
Below satisfaction	1	5	5	1.30		
Performance				86.53		

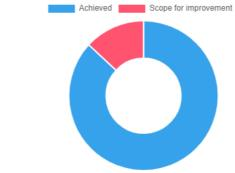


Question	Academ	Academic discipline and class control					
Answer	Value	No. of response(s)	Response value	Response %			
Excellent	5	233	1165	60.36			
Very Good	4	89	356	23.06			
Good	3	53	159	13.73			
satisfactory	2	10	20	2.59			
Below satisfaction	1	1	1	0.26			
Performance				88.13			



Question	Utilizatio	n of time during session		
Answer	Value	No. of response(s)	Response value	Response %
Excellent	5	247	1235	63.99
Very good	4	68	272	17.62
Good	3	56	168	14.51
Satisfactory	2	13	26	3.37
Below satisfaction	1	2	2	0.52
Performance				88.24





Achieved 86.90 | Scope for improvement 13.10



## Instructor Feedback Report

Sr. No.	Faculty Name	Branch/Department	Semester/ Group	Feedback Title	Attendees	Performance (%)	Remark	Average (%)
1	Dr Vikram Sancheti	B. Pharmacy	B.Pharm Second Year 3rd Semester	Faculty Feedback by the Students	97 / 97	95.91	Excellent	95.91
2	Shital Redasani	B. Pharmacy	B.Pharm Second Year 3rd Semester	Faculty Feedback by the Students	98 / 98	77.63	Good	77.63
3	Dr. Vijay Borkar	B. Pharmacy	B.Pharm Second Year 3rd Semester	Faculty Feedback by the Students	96 / 96	86.84	Excellent	86.84
4	Dr. Subhash Deshmane	B. Pharmacy	B.Pharm Second Year 3rd Semester	Faculty Feedback by the Students	96 / 96	87.22	Excellent	87.22



Sr.No.	Qı	uestion	Dr Vikram Sancheti	Dr. Vijay Borkar	Rushikes Diware	Dr. hGAURAV HARLAL		KU . AARTI KALE
1	Sy	llabus coverage						
	A	Excellent	60.75%	52.43%	36.63%	50.00%	52.53%	65.05%
	В	Very Good	21.50%	29.13%	27.72%	21.00%	32.32%	21.36%
	С	Good	14.02%	11.65%	22.77%	22.00%	13.13%	10.68%
	D	satisfactory	2.80%	4.85%	9.90%	5.00%	1.01%	0.97%
	E	Below satisfaction	0.93%	1.94%	2.97%	2.00%	1.01%	1.94%
2	Co	ntent beyond syllabus						
	Α	Excellent	51.40%	39.81%	36.63%	48.00%	44.44%	56.31%
	В	Very Good	23.36%	33.01%	29.70%	23.00%	27.27%	24.27%
	С	Good	20.56%	20.39%	24.75%	26.00%	23.23%	14.56%
-	D	satisfactory	2.80%	2.91%	2.97%	1.00%	3.03%	3.88%
	E	Below satisfaction	1.87%	3.88%	5.94%	2.00%	2.02%	0.97%
3	Encouragement to ask questions							
	A	Excellent	67.29%	40.78%	36.63%	52.00%	51.52%	55.34%
	В	Very Good	18.69%	30.10%	27.72%	27.00%	24.24%	22.33%
	С	Good	11.21%	20.39%	22.77%	16.00%	22.22%	16.50%
	D	satisfactory	1.87%	5.83%	8.91%	3.00%	1.01%	4.85%
	E	Below satisfaction	0.93%	2.91%	3.96%	2.00%	1.01%	0.97%
4	Мо	tivation for career						
	A	Excellent	66.36%	42.72%	40.59%	57.00%	49.49%	57.28%
	В	Very Good	18.69%	33.01%	27.72%	23.00%	29.29%	27.18%
	С	Good	11.21%	17.48%	22.77%	14.00%	19.19%	12.62%
	D	satisfactory	0.00%	2.91%	1.98%	3.00%	1.01%	1.94%
	Е	Below satisfaction	3.74%	3.88%	6.93%	3.00%	1.01%	0.97%

Sr.No.	Qu	uestion	Dr Vikram Sancheti	Dr. Vijay Borkar	Rushikes Diware	Dr. hGAURAV HARLALI		KU . AARTI KALE
5	Ac	ademic discipline and class control						
	Α	Excellent	63.55%	40.78%	39.60%	48.00%	50.51%	60.19%
	В	Very Good	17.76%	37.86%	22.77%	27.00%	27.27%	20.39%
	С	Good	15.89%	15.53%	26.73%	21.00%	19.19%	15.53%
	D	satisfactory	1.87%	2.91%	4.95%	3.00%	2.02%	2.91%
	E	Below satisfaction	0.93%	2.91%	5.94%	1.00%	1.01%	0.97%
6	Uti	lization of time during session						
	Α	Excellent	62.62%	45.63%	43.56%	47.00%	54.55%	61.17%
	В	Very good	21.50%	33.01%	13.86%	28.00%	26.26%	19.42%
	С	Good	14.02%	15.53%	28.71%	20.00%	14.14%	15.53%
	D	Satisfactory	0.93%	3.88%	8.91%	4.00%	4.04%	2.91%
	E	Below satisfaction	0.93%	1.94%	4.95%	1.00%	1.01%	0.97%



### **Combined Feedback Analysis**

Academic Year: 2021-22

This report consists of following activities:

Title: Faculty Feedback by the Students (Attended By: B.Pharm First Year 1st Semester)

Question	Syllabus	coverage		
Answer	Value	No. of response(s)	Response value	Response %
<ul><li>Excellent</li></ul>	5	305	1525	39.25
Very Good	4	200	800	25.74
Good	3	164	492	21.11
<ul><li>satisfactory</li></ul>	2	51	102	6.56
Below satisfaction	1	57	57	7.34
Performance				76.60



Question	Content	beyond syllabus		
Answer	Value	No. of response(s)	Response value	Response %
<ul><li>Excellent</li></ul>	5	247	1235	31.79
Very Good	4	222	888	28.57
Good	3	183	549	23.55
<ul><li>satisfactory</li></ul>	2	70	140	9.01
Below satisfaction	1	55	55	7.08
Performance				73.80



Question	Encoura	gement to ask questions		
Answer	Value	No. of response(s)	Response value	Response %
Excellent	5	276	1380	35.52
Very Good	4	209	836	26.90
Good Good	3	167	501	21.49
<ul><li>satisfactory</li></ul>	2	67	134	8.62
Below satisfaction	1	58	58	7.46
Performance				74.88



Question	Motivation	on for career		
Answer	Value	No. of response(s)	Response value	Response %
<ul><li>Excellent</li></ul>	5	337	1685	43.37
Very Good	4	186	744	23.94
Good Good	3	134	402	17.25
<ul><li>satisfactory</li></ul>	2	59	118	7.59
Below satisfaction	1	61	61	7.85
Performance				77.48




Question	Academ	ic discipline and class control		
Answer	Value	No. of response(s)	Response value	Response %
Excellent	5	337	1685	43.37
Very Good	4	208	832	26.77
Good	3	125	375	16.09
satisfactory	2	46	92	5.92
Below satisfaction	1	61	61	7.85
Performance				78.38



Question	Utilizatio	n of time during session		
Answer	Value	No. of response(s)	Response value	Response %
Excellent	5	264	1320	33.98
Very good	4	221	884	28.44
Good	3	168	504	21.62
Satisfactory	2	63	126	8.11
Below satisfaction	1	61	61	7.85
Performance				74.52





Achieved 75.94 | Scope for improvement 24.06



## Instructor Feedback Report

Sr. No.	Faculty Name	Branch/Department	Semester/ Group	Feedback Title	Attendees	Performance (%)	Remark	Average (%)
1	Dr Vikram Sancheti	B. Pharmacy	B. Pharm Second Year 4th Semester	Faculty Feedback by the Students	107 / 125	87.88	Excellent	87.88
2	Rushikesh Diware	B. Pharmacy	B. Pharm Second Year 4th Semester	Faculty Feedback by the Students	101 / 125	77.26	Good	77.26
3	Dr. Vijay Borkar	B. Pharmacy	B. Pharm Second Year 4th Semester	Faculty Feedback by the Students	103 / 125	82.07	Excellent	82.07
4	Dr. GAURAV HARLALKA	B. Pharmacy	B. Pharm Second Year 4th Semester	Faculty Feedback by the Students	100 / 125	83.73	Excellent	83.73
5	KU . AARTI KALE	B. Pharmacy	B. Pharm Second Year 4th Semester	Faculty Feedback by the Students	103 / 125	87.15	Excellent	87.15
6	KU DIPALI TAMBE	B. Pharmacy	B. Pharm Second Year 4th Semester	Faculty Feedback by the Students	99 / 125	84.88	Excellent	84.88

4



Sr.No.	Qu	ıestion	MADHAV CHAKOLK	Rushikesh A <b>B</b> iware	Dr Shailesh M. Kewatkar	Sandip Hurpade	Sharad Tayde
1	Syl	llabus coverage					
	A	Excellent	24.73%	34.78%	57.61%	34.78%	72.83%
	В	Very Good	22.58%	21.74%	30.43%	27.17%	14.13%
	С	Good	31.18%	32.61%	9.78%	32.61%	11.96%
	D	satisfactory	17.20%	10.87%	2.17%	4.35%	1.09%
	E	Below satisfaction	4.30%	0.00%	0.00%	1.09%	0.00%
2	Со	ntent beyond syllabus					
	A	Excellent	25.81%	30.43%	51.09%	31.52%	61.96%
-	В	Very Good	36.56%	31.52%	25.00%	31.52%	19.57%
	С	Good	22.58%	25.00%	20.65%	27.17%	15.22%
	D	satisfactory	11.83%	11.96%	3.26%	8.70%	3.26%
	E	Below satisfaction	3.23%	1.09%	0.00%	1.09%	0.00%
3	En	couragement to ask questions					
	Α	Excellent	31.18%	36.96%	58.70%	30.43%	66.30%
	В	Very Good	29.03%	22.83%	25.00%	28.26%	18.48%
	С	Good	30.11%	28.26%	10.87%	28.26%	10.87%
	D	satisfactory	7.53%	11.96%	5.43%	9.78%	4.35%
	E	Below satisfaction	2.15%	0.00%	0.00%	3.26%	0.00%
4	Мо	tivation for career					
	A	Excellent	29.03%	31.52%	60.87%	35.87%	65.22%
	В	Very Good	23.66%	31.52%	16.30%	22.83%	18.48%
	С	Good	34.41%	23.91%	15.22%	28.26%	11.96%
	D	satisfactory	9.68%	10.87%	4.35%	7.61%	4.35%
	E	Below satisfaction	3.23%	2.17%	3.26%	5.43%	0.00%

Sr.No.	Qu	uestion	MADHAV CHAKOLK	Rushikesh A <b>R</b> iware	Dr Shailesh M. Kewatkar	Sandip Hurpade	Sharad Tayde
5	Ac	ademic discipline and class control					
	A	Excellent	41.94%	34.78%	66.30%	40.22%	76.09%
	В	Very Good	25.81%	21.74%	19.57%	22.83%	15.22%
	С	Good	25.81%	33.70%	10.87%	26.09%	6.52%
	D	satisfactory	5.38%	8.70%	3.26%	8.70%	2.17%
	Е	Below satisfaction	1.08%	1.09%	0.00%	2.17%	0.00%
6	Uti	lization of time during session					
	A	Excellent	33.33%	39.13%	59.78%	42.39%	73.91%
	В	Very good	21.51%	21.74%	23.91%	19.57%	14.13%
	С	Good	33.33%	28.26%	11.96%	25.00%	9.78%
	D	Satisfactory	8.60%	9.78%	4.35%	8.70%	2.17%
	Е	Below satisfaction	3.23%	1.09%	0.00%	4.35%	0.00%



### **Combined Feedback Analysis**

Academic Year: 2021-22

This report consists of following activities:

Title: Faculty Feedback by the Students (Attended By: B.Pharm Third Year 5th Semester)

Question	Syllabus coverage					
Answer	Value	No. of response(s)	Response value	Response %		
<ul><li>Excellent</li></ul>	5	207	1035	44.90		
Very Good	4	107	428	23.21		
Good	3	109	327	23.64		
satisfactory	2	33	66	7.16		
Below satisfaction	1	5	5	1.08		
Performance				80.74		



Question	Content beyond syllabus				
Answer	Value	No. of response(s)	Response value	Response %	
<ul><li>Excellent</li></ul>	5	185	925	40.13	
Very Good	4	133	532	28.85	
Good	3	102	306	22.13	
<ul><li>satisfactory</li></ul>	2	36	72	7.81	
Below satisfaction	1	5	5	1.08	
Performance				79.83	



Question	Encouragement to ask questions					
Answer	Value	No. of response(s)	Response value	Response %		
Excellent	5	206	1030	44.69		
Very Good	4	114	456	24.73		
Good	3	100	300	21.69		
<ul><li>satisfactory</li></ul>	2	36	72	7.81		
Below satisfaction	1	5	5	1.08		
Performance				80.82		



Question	Motivation for career					
Answer	Value	No. of response(s)	Response value	Response %		
<ul><li>Excellent</li></ul>	5	205	1025	44.47		
Very Good	4	104	416	22.56		
Good	3	105	315	22.78		
<ul><li>satisfactory</li></ul>	2	34	68	7.38		
Below satisfaction	1	13	13	2.82		
Performance				79.70		

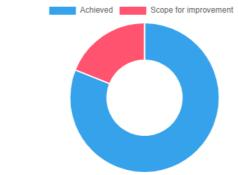


Question	Academic discipline and class control					
Answer	Value	No. of response(s)	Response value	Response %		
Excellent	5	239	1195	51.84		
Very Good	4	97	388	21.04		
Good	3	95	285	20.61		
satisfactory	2	26	52	5.64		
Below satisfaction	1	4	4	0.87		
Performance				83.47		



Question	Utilization of time during session					
Answer	Value	No. of response(s)	Response value	Response %		
Excellent	5	229	1145	49.67		
Very good	4	93	372	20.17		
Good	3	100	300	21.69		
Satisfactory	2	31	62	6.72		
Below satisfaction	1	8	8	1.74		
Performance				81.87		





Achieved 81.07 | Scope for improvement 18.93



## Instructor Feedback Report

Sr. No.	Faculty Name	Branch/Department	Semester/ Group	Feedback Title	Attendees	Performance (%)	Remark	Average (%)
1	Dr Shailesh M. Kewatkar	B. Pharmacy	B.Pharm Third Year 5th Semester	Faculty Feedback by the Students	92 / 92	87.32	Excellent	87.32
2	Sandip Hurpade	B. Pharmacy	B.Pharm Third Year 5th Semester	Faculty Feedback by the Students	93 / 93	76.67	Good	76.67
3	Sharad Tayde	B. Pharmacy	B.Pharm Third Year 5th Semester	Faculty Feedback by the Students	94 / 94	90.51	Excellent	90.51
4	MADHAV CHAKOLKAR	B. Pharmacy	B.Pharm Third Year 5th Semester	Faculty Feedback by the Students	94 / 94	74.55	Good	74.55
5	Rushikesh Diware	B. Pharmacy	B.Pharm Third Year 5th Semester	Faculty Feedback by the Students	93 / 93	76.38	Good	76.38

**→** 



#### **Combined Feedback Analysis**

Academic Year: 2021-22

This report consists of following activities :

Title: Faculty Feedback by the Students (Attended By: B. Pharm Third Year 6th Semester)

Question	Syllabus coverage					
Answer	Value	No. of response(s)	Response value	Response %		
<ul><li>Excellent</li></ul>	5	294	1470	48.68		
Very Good	4	148	592	24.50		
Good	3	116	348	19.21		
satisfactory	2	27	54	4.47		
Below satisfaction	1	19	19	3.15		
Performance				82.22		



Question	Content beyond syllabus				
Answer	Value	No. of response(s)	Response value	Response %	
<ul><li>Excellent</li></ul>	5	274	1370	45.36	
Very Good	4	162	648	26.82	
Good	3	112	336	18.54	
satisfactory	2	41	82	6.79	
Below satisfaction	1	15	15	2.48	
Performance				81.16	



Question	Encouragement to ask questions				
Answer	Value	No. of response(s)	Response value	Response %	
<ul><li>Excellent</li></ul>	5	274	1370	45.36	
Very Good	4	157	628	25.99	
Good	3	113	339	18.71	
satisfactory	2	42	84	6.95	
Below satisfaction	1	18	18	2.98	
Performance				80.76	



Question	Motivation for career					
Answer	Value	No. of response(s)	Response value	Response %		
<ul><li>Excellent</li></ul>	5	295	1475	48.84		
Very Good	4	138	552	22.85		
Good	3	103	309	17.05		
satisfactory	2	48	96	7.95		
Below satisfaction	1	20	20	3.31		
Performance				81.19		

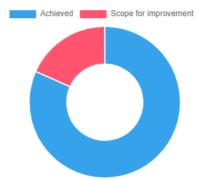


Question	ontrol				
Answer	Value No. of response(s)		Response value	Response %	
<ul><li>Excellent</li></ul>	5	306	1530	50.66	
Very Good	4	131	524	21.69 17.88	
Good	3	108	324		
<ul><li>satisfactory</li></ul>	2	41	82	6.79	
Below satisfaction	1	18	18	2.98	
Performance				82.05	



Question	Utilizati	on of time during session			
Answer	Value No. of response(s)		Response value	Response %	
<ul><li>Excellent</li></ul>	5	310	1550	51.32	
Very good	4 138		552	22.85	
Good	3	101	303	16.72	
Satisfactory	2	33	66	5.46	
Below satisfaction	1	22	22	3.64	
Performance				82.55	





Achieved 81.66 | Scope for improvement 18.34



## Instructor Feedback Report

Sr. No.	Faculty Name	Branch/Department	Semester/ Group	Feedback Title	Attendees	Performance (%)	Remark	Average (%)
1	Dr Shailesh M. Kewatkar	B. Pharmacy	B. Pharm Third Year 6th Semester	Faculty Feedback by the Students	84 / 119	88.26	Excellent	88.26
2	Sandip Hurpade	B. Pharmacy	B. Pharm Third Year 6th Semester	Faculty Feedback by the Students	86 / 119	77.87	Good	77.87
3	Sharad Tayde	B. Pharmacy	B. Pharm Third Year 6th Semester	Faculty Feedback by the Students	85 / 119	88.86	Excellent	88.86
4	Mangesh Deokar	B. Pharmacy	B. Pharm Third Year 6th Semester	Faculty Feedback by the Students	83 / 119	76.71	Good	76.71
5	Shital Redasani	B. Pharmacy	B. Pharm Third Year 6th Semester	Faculty Feedback by the Students	86 / 119	69.57	Need to Improve	69.57
6	Satish Shelke	B. Pharmacy	B. Pharm Third Year 6th Semester	Faculty Feedback by the Students	85 / 119	82.31	Excellent	82.31
7	Parmeshwar Devhare	B. Pharmacy	B. Pharm Third Year 6th Semester	Faculty Feedback by the Students	95 / 119	87.47	Excellent	87.47

**←** 



Sr.No.	Qı	uestion	Manges Deokar	hSatish Shelke	Shital Redasa	Sharad nīTayde	Dr Shailes M. Kewatka	Sandip	Parmesh Devhare
1	Sy	llabus coverage							
	A	Excellent	39.76%	48.24%	22.09%	61.18%	59.52%	40.70%	67.37%
	В	Very Good	24.10%	30.59%	26.74%	23.53%	28.57%	22.09%	16.84%
	С	Good	26.51%	17.65%	31.40%	11.76%	5.95%	30.23%	11.58%
	D	satisfactory	7.23%	2.35%	9.30%	3.53%	3.57%	3.49%	2.11%
	Е	Below satisfaction	2.41%	1.18%	10.47%	0.00%	2.38%	3.49%	2.11%
2	Co	ntent beyond syllabus							
	Α	Excellent	34.94%	44.71%	19.77%	58.82%	60.71%	37.21%	60.00%
	В	Very Good	27.71%	25.88%	29.07%	29.41%	23.81%	27.91%	24.21%
	С	Good	26.51%	24.71%	24.42%	9.41%	9.52%	23.26%	12.63%
	D	satisfactory	6.02%	4.71%	20.93%	2.35%	2.38%	10.47%	1.05%
	E	Below satisfaction	4.82%	0.00%	5.81%	0.00%	3.57%	1.16%	2.11%
3	En	couragement to ask questions							
	Α	Excellent	36.14%	47.06%	18.60%	61.18%	54.76%	39.53%	58.95%
	В	Very Good	28.92%	28.24%	31.40%	18.82%	30.95%	24.42%	20.00%
	С	Good	22.89%	18.82%	24.42%	17.65%	7.14%	26.74%	13.68%
	D	satisfactory	6.02%	3.53%	19.77%	2.35%	5.95%	6.98%	4.21%
	E	Below satisfaction	6.02%	2.35%	5.81%	0.00%	1.19%	2.33%	3.16%
4	Мс	stivation for career							
	Α	Excellent	36.14%	42.35%	25.58%	65.88%	69.05%	36.05%	65.26%
	В	Very Good	26.51%	28.24%	32.56%	16.47%	19.05%	25.58%	12.63%
	С	Good	22.89%	18.82%	20.93%	11.76%	5.95%	24.42%	14.74%
	D	satisfactory	9.64%	9.41%	13.95%	5.88%	3.57%	9.30%	4.21%
	Е	Below satisfaction	4.82%	1.18%	6.98%	0.00%	2.38%	4.65%	3.16%

Sr.No.	Qı	uestion		hSatish Shelke	Shital Redasa	Sharad nī <b>T</b> ayde	Dr Shailes M. Kewatk	Sandip	Parmeshv e Devhare
5	Ac	ademic discipline and class control							
	A	Excellent	36.14%	47.06%	31.40%	64.71%	65.48%	38.37%	69.47%
	В	Very Good	26.51%	25.88%	18.60%	22.35%	23.81%	22.09%	13.68%
	С	Good	27.71%	18.82%	27.91%	9.41%	4.76%	26.74%	10.53%
	D	satisfactory	4.82%	8.24%	15.12%	3.53%	3.57%	10.47%	2.11%
	Е	Below satisfaction	4.82%	0.00%	6.98%	0.00%	2.38%	2.33%	4.21%
6	Uti	lization of time during session							
	A	Excellent	36.14%	43.53%	34.88%	69.41%	66.67%	39.53%	67.37%
	В	Very good	26.51%	29.41%	23.26%	16.47%	20.24%	30.23%	14.74%
	С	Good	24.10%	21.18%	23.26%	9.41%	7.14%	22.09%	10.53%
	D	Satisfactory	8.43%	4.71%	9.30%	3.53%	3.57%	5.81%	3.16%
	Е	Below satisfaction	4.82%	1.18%	9.30%	1.18%	2.38%	2.33%	4.21%



#### **Combined Feedback Analysis**

Academic Year: 2021-22

This report consists of following activities:

Title: Faculty Feedback by the Students (Attended By: B.Pharm Final Year 7th Semester)

Question	Syllabus	coverage			
Answer	Value	No. of response(s)	Response value	Response %	
<ul><li>Excellent</li></ul>	5	226	1130	43.71	
Very Good	4 157		628	30.37	
Good	3	105	315	20.31	
satisfactory	2	19	38	3.68	
Below satisfaction	1	10	10	1.93	
Performance		'	'	82.05	



Question	Content	Content beyond syllabus						
Answer	Value	No. of response(s)	Response value	Response %				
<ul><li>Excellent</li></ul>	5	209	1045	40.43				
Very Good	4	158	632	30.56				
Good	3	110	330	21.28				
<ul><li>satisfactory</li></ul>	2	30	60	5.80				
Below satisfaction	1	10	10	1.93				
Performance				80.35				



Question	Encouragement to ask questions					
Answer	Value	Value No. of response(s) Response value				
Excellent	5	213	1065	41.20		
Very Good	4	155	620	29.98		
Good	3	110	330	21.28		
satisfactory	2	29	58	5.61		
Below satisfaction	1	10	10	1.93		
Performance				80.58		



Question	Motivation for career					
Answer	Value No. of response(s)		Response value	Response %		
<ul><li>Excellent</li></ul>	5	236	1180	45.65		
Very Good	4	126	504	24.37		
Good Good	3	110	330	21.28		
<ul><li>satisfactory</li></ul>	2	31	62	6.00		
Below satisfaction	1	14	14	2.71		
Performance				80.85		

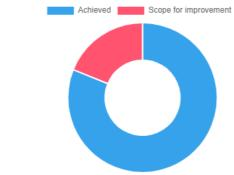


Question	Academic discipline and class control						
Answer	Value	No. of response(s)	Response value	Response %			
<ul><li>Excellent</li></ul>	5	233	1165	45.07			
Very Good	4	143	572	27.66			
Good	3	104	312	20.12			
satisfactory	2	26	52	5.03			
Below satisfaction	1	11	11	2.13			
Performance				81.70			



Question	Utilizatio	Utilization of time during session					
Answer	Value	No. of response(s)	Response value	Response %			
Excellent	5	233	1165	45.07			
Very good	4	136	544	26.31			
Good	3	110	330	21.28			
Satisfactory	2	24	48	4.64			
Below satisfaction	1	14	14	2.71			
Performance				81.28			





Achieved 81.13 | Scope for improvement 18.87



## Instructor Feedback Report

Sr. No.	Faculty Name	Branch/Department	Semester/ Group	Feedback Title	Attendees	Performance (%)	Remark	Average (%)
1	Satish Shelke	B. Pharmacy	B.Pharm Final Year 7th Semester	Faculty Feedback by the Students	90 / 90	83.30	Excellent	83.30
2	Parmeshwar Devhare	B. Pharmacy	B.Pharm Final Year 7th Semester	Faculty Feedback by the Students	93 / 93	79.15	Good	79.15
3	Rushikesh Diware	B. Pharmacy	B.Pharm Final Year 7th Semester	Faculty Feedback by the Students	86 / 86	79.73	Good	79.73
4	Dr Darshan Telange	B. Pharmacy	B.Pharm Final Year 7th Semester	Faculty Feedback by the Students	87 / 87	82.06	Excellent	82.06
5	Somnath Vibhute	B. Pharmacy	B.Pharm Final Year 7th Semester	Faculty Feedback by the Students	87 / 87	79.96	Good	79.96
6	Dr. Prakash Kendre	B. Pharmacy	B.Pharm Final Year 7th Semester	Faculty Feedback by the Students	91 / 91	82.61	Excellent	82.61

4



Sr.No.	Qı	uestion	Dr. Prakash Kendre	Satish Shelke	Somnath Vibhute	Dr Darshan Telange	Rushikes Diware	hParmeshw Devhare
1	Syllabus coverage							
	Α	Excellent	42.53%	54.65%	39.53%	46.51%	37.21%	41.86%
	В	Very Good	32.18%	24.42%	26.74%	30.23%	36.05%	32.56%
	С	Good	18.39%	17.44%	23.26%	22.09%	22.09%	18.60%
	D	satisfactory	4.60%	2.33%	9.30%	0.00%	2.33%	3.49%
	Е	Below satisfaction	2.30%	1.16%	1.16%	1.16%	2.33%	3.49%
2	Co	ntent beyond syllabus						
	A	Excellent	42.53%	50.00%	39.53%	41.86%	33.72%	34.88%
	В	Very Good	33.33%	24.42%	29.07%	29.07%	36.05%	31.40%
	С	Good	18.39%	15.12%	22.09%	22.09%	25.58%	24.42%
	D	satisfactory	3.45%	8.14%	9.30%	5.81%	2.33%	5.81%
	Е	Below satisfaction	2.30%	2.33%	0.00%	1.16%	2.33%	3.49%
3	Encouragement to ask questions							
	A	Excellent	43.68%	46.51%	38.37%	38.37%	37.21%	43.02%
	В	Very Good	33.33%	27.91%	25.58%	33.72%	33.72%	25.58%
	С	Good	17.24%	13.95%	26.74%	23.26%	24.42%	22.09%
	D	satisfactory	3.45%	9.30%	9.30%	3.49%	1.16%	6.98%
	Е	Below satisfaction	2.30%	2.33%	0.00%	1.16%	3.49%	2.33%
4	Мо	etivation for career						
	Α	Excellent	45.98%	53.49%	51.16%	38.37%	41.86%	43.02%
	В	Very Good	29.89%	24.42%	17.44%	25.58%	29.07%	19.77%
	С	Good	17.24%	11.63%	22.09%	27.91%	22.09%	26.74%
	D	satisfactory	2.30%	5.81%	9.30%	6.98%	3.49%	8.14%
	E	Below satisfaction	4.60%	4.65%	0.00%	1.16%	3.49%	2.33%

Sr.No.	Question		Dr. Prakash Kendre	Satish Shelke	Somnath Vibhute	Dr Darshan Telange	Rushikes Diware	hParmeshwa Devhare
5	Ac	ademic discipline and class control						
	A	Excellent	50.57%	54.65%	41.86%	46.51%	34.88%	41.86%
	В	Very Good	26.44%	25.58%	31.40%	32.56%	27.91%	22.09%
	С	Good	16.09%	10.47%	17.44%	18.60%	30.23%	27.91%
	D	satisfactory	4.60%	8.14%	8.14%	1.16%	3.49%	4.65%
	E	Below satisfaction	2.30%	1.16%	1.16%	1.16%	3.49%	3.49%
6	Uti	lization of time during session						
	A	Excellent	49.43%	50.00%	39.53%	50.00%	40.70%	40.70%
	В	Very good	29.89%	23.26%	26.74%	22.09%	30.23%	25.58%
	С	Good	13.79%	18.60%	26.74%	23.26%	22.09%	23.26%
	D	Satisfactory	3.45%	3.49%	5.81%	3.49%	4.65%	6.98%
	Е	Below satisfaction	3.45%	4.65%	1.16%	1.16%	2.33%	3.49%



#### **Combined Feedback Analysis**

Academic Year: 2021-22

This report consists of following activities :

Title: Faculty Feedback by the Students (Attended By: B.Pharm Final Year 8th Semester)

Question	Syllabu	Syllabus coverage						
Answer	Value	No. of response(s)	Response value	Response %				
<ul><li>Excellent</li></ul>	5	127	635	29.60				
Very Good	4	70	280	16.32				
Good	3	107	321	24.94				
satisfactory	2	70	140	16.32				
Below satisfaction	1	55	55	12.82				
Performance				66.71				

Question	Conten	Content beyond syllabus						
Answer	Value	No. of response(s)	Response value	Response %				
<ul><li>Excellent</li></ul>	5	113	565	26.34				
Very Good	4	81	324	18.88				
Good Good	3	108	324	25.17				
satisfactory	2	70	140	16.32				
Below satisfaction	1	57	57	13.29				
Performance				65.73				

Question	Encouragement to ask questions						
Answer	Value No. of response(s)		Response value	Response %			
<ul><li>Excellent</li></ul>	5	118	590	27.51			
Very Good	4	81	324	18.88			
Good	3	109	327	25.41			
satisfactory	2	66	132	15.38			
Below satisfaction	1	55	55	12.82			
Performance		'	'	66.57			

Question	Motivation for career						
Answer	Value	No. of response(s)	Response value	Response %			
<ul><li>Excellent</li></ul>	5	145	725	33.80			
Very Good	4	57	228	13.29			
Good	3	97	291	22.61			
satisfactory	2	77	154	17.95			
Below satisfaction	1	53	53	12.35			
Performance				67.65			

Question	Acaden	Academic discipline and class control						
Answer	Value	No. of response(s)	Response value	Response %				
<ul><li>Excellent</li></ul>	5	136	680	31.70				
Very Good	4	79	316	18.41				
Good Good	3	96	288	22.38				
satisfactory	2	73	146	17.02				
Below satisfaction	1	45	45	10.49				
Performance				68.76				











Question	Utilization of time during session						
Answer	Value	No. of response(s)	Response value	Response %			
<ul><li>Excellent</li></ul>	5	121	605	28.21			
Very good	4	87	348	20.28			
Good	3	92	276	21.45			
Satisfactory	2	82	164	19.11			
Below satisfaction	1	47	47	10.96			
Performance				67.13			





Achieved 67.09 | Scope for improvement 32.91



## Instructor Feedback Report

Sr. No.	Faculty Name	Branch/Department	Semester/ Group	Feedback Title	Attendees	Performance (%)	Remark	Average (%)
1	Sharad Tayde	B. Pharmacy	B.Pharm Final Year 8th Semester	Faculty Feedback by the Students	106 / 129	86.23	Excellent	86.23
2	Mr. DIPAK BHUSARI	B. Pharmacy	B.Pharm Final Year 8th Semester	Faculty Feedback by the Students	107 / 129	48.35	Need to Improve	48.35
3	Somnath Vibhute	B. Pharmacy	B.Pharm Final Year 8th Semester	Faculty Feedback by the Students	107 / 129	64.99	Need to Improve	64.99
4	Dr. Prakash Kendre	B. Pharmacy	B.Pharm Final Year 8th Semester	Faculty Feedback by the Students	109 / 129	68.96	Need to Improve	68.96

**→** 



Sr.No.	Qı	iestion	Sharad Tayde	Somnath Vibhute	Mr. DIPAK BHUSARI	Dr. Prakash Kendre
1	Syl	llabus coverage				
	A	Excellent	65.09%	17.76%	10.28%	25.69%
	В	Very Good	16.98%	15.89%	10.28%	22.02%
	С	Good	10.38%	35.51%	24.30%	29.36%
	D	satisfactory	4.72%	17.76%	26.17%	16.51%
	E	Below satisfaction	2.83%	13.08%	28.97%	6.42%
2	Со	ntent beyond syllabus				
	A	Excellent	59.43%	21.50%	6.54%	18.35%
	В	Very Good	19.81%	17.76%	10.28%	27.52%
	С	Good	14.15%	32.71%	25.23%	28.44%
	D	satisfactory	4.72%	15.89%	26.17%	18.35%
	E	Below satisfaction	1.89%	12.15%	31.78%	7.34%
3	En	couragement to ask questions				
	A	Excellent	59.43%	23.36%	6.54%	21.10%
	В	Very Good	16.04%	17.76%	11.21%	30.28%
	С	Good	16.04%	29.91%	27.10%	28.44%
	D	satisfactory	5.66%	17.76%	27.10%	11.01%
	E	Below satisfaction	2.83%	11.21%	28.04%	9.17%

Sr.No.	Qı	uestion	Sharad Tayde	Somnath Vibhute	Mr. DIPAK BHUSARI	Dr. Prakash Kendre
4	Мо	tivation for career				
	Α	Excellent	62.26%	36.45%	9.35%	27.52%
	В	Very Good	15.09%	11.21%	7.48%	19.27%
	С	Good	12.26%	23.36%	23.36%	31.19%
	D	satisfactory	7.55%	17.76%	30.84%	15.60%
	E	Below satisfaction	2.83%	11.21%	28.97%	6.42%
5	Academic discipline and class control					
	Α	Excellent	65.09%	26.17%	8.41%	27.52%
	В	Very Good	15.09%	23.36%	8.41%	26.61%
	С	Good	13.21%	23.36%	28.04%	24.77%
	D	satisfactory	3.77%	16.82%	33.64%	13.76%
	E	Below satisfaction	2.83%	10.28%	21.50%	7.34%
6	Uti	lization of time during session				
	Α	Excellent	62.26%	21.50%	5.61%	23.85%
	В	Very good	17.92%	19.63%	14.02%	29.36%
	С	Good	13.21%	23.36%	23.36%	25.69%
	D	Satisfactory	4.72%	23.36%	31.78%	16.51%
	E	Below satisfaction	1.89%	12.15%	25.23%	4.59%